

### **Executive Leadership Team**

**DR. LAURA HEINTZ**Chief Executive Officer

**JOVINA NEVES** 

Chief Financial Officer

**BRITTANY HONEYMAN** 

**Executive Assistant** 

**CHRISTINA CAGLE** 

Director of Family & Youth Partnership

**CHRISTINE STANESCU** 

Controller

**DANIELLE VANAMAN** 

**Program Director** 

GIBRÁN MÉNDEZ

Director of Quality Improvement

RICHELLE WHITEFORD

Director of Administrative Services

TERRELL THOMAS

Strategic Initiative Officer

**ONTSON PLACIDE** 

**Chief Program Officer** 

**BEATRIZ LODIA** 

Family and Youth Partnership Manager

**CHRISTIE SHORROCK** 

Director of Development

**DANIELLE PAMINTO** 

Program Director

**DEBORAH BENNETT** 

**Clinical Director** 

**KIMBERLY WOODS-BURCH** 

Director of Human Resources

**SARA DECOURSEY** 

**Program Director** 

**TONYA BAUHOFER** 

Clinical Director

#### A LETTER FROM THE EXECUTIVE TEAM

We are pleased to present the Annual Agency Evaluation Report for the fiscal year 2023-2024 for Stanford Sierra Youth & Families.

Our organization remains steadfast in its mission to transform lives by nurturing permanent connections and empowering families to solve challenges together, ensuring every young person can thrive.

In thinking about our work in this past year, our staff continue to be creative in blending evidence-based practices and interventions in a format that engages youth of all ages.

We always center our support on the needs of individuals, families, and the communities we serve. Providing services in a mindful manner, we work with families collaboratively to ensure we foster sustainable change that aligns with the family culture and vision of progress and nurturing permanent connections.

As we reflect on the past year, we are proud of the progress and impact we have had on all the families we have served. Our commitment to transforming lives and empowering families remains unwavering.

We look forward to continuing to evolve as an agency with the needs of the communities we serve and continue our work by making a positive impact with youth & families for many years to come!

Stanford Sierra Youth & Families



# TABLE OF CONTENTS

- 3 Who We Are
- 7 Our Work
- 21 Who We Serve
- Program Report Cards



### Who We Are

At Stanford Sierra Youth & Families, we pride ourselves on delivering services that exemplify our Mission, Vision, and Values in every interaction with our youth, families, and community.

#### **Our Vision**

We envision our communities with safe, lifelong connections for all young people, built and strengthened through generations of empowered families.

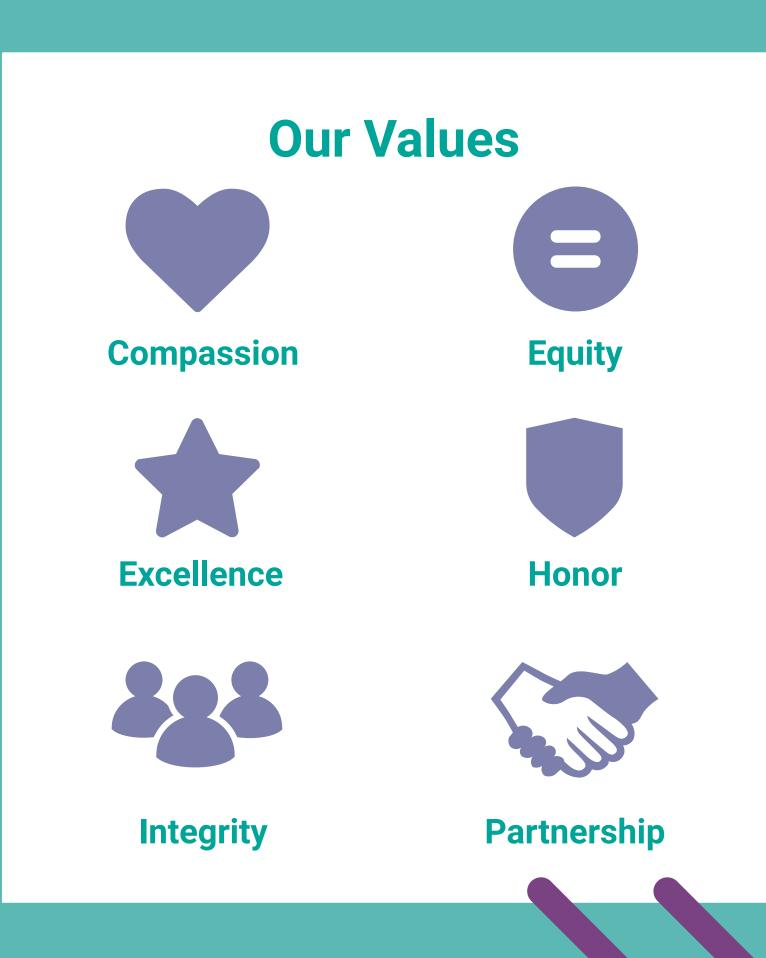


#### **Our Mission**

Transforming lives by nurturing permanent connections and empowering families to solve challenges together, so every young person can thrive.









# In FY 23-24, our agency supported:

2,835

individuals

7,087

youth and their families through comprehensive services, creating a broader reach beyond our individual clients



individuals served in our mental health programs, helping them heal from trauma, manage their emotions, do better in school, and thrive

individuals served in our Juvenile Justice Intervention Services programs, creating opportunities for positive youth development




ssyaf.org



# of Successful Permanency Outcomes for FY 23-24





# \$353,722

SPENT ON MHSA FLEX FUNDS

TOP THREE
TYPES OF
SPENDING:

HOTEL/MOTEL VOUCHERS

**RENT GAP** 

OTHER (MOVING EXPENSES, FURNITURE, ETC.)

57,530 total service hours for FY 23-24

23,648

service hours in the

**Home or Community** 

42%

17,132

service hours for

**Telehealth** 

30%



### Our Work

In this section, we we look at agency highlights that showcase the different ways in which the services we offer our youth and families have impacted them and helped them succeed. Such highlights include meeting treatment goals and decreasing areas of need by way of program outcomes, the CANS-50 (Child Adolescence Needs & Strengths) Assessment, and introduction of new programs throughout the fiscal year.






























### DIVERSITY, EQUITY, AND INCLUSION

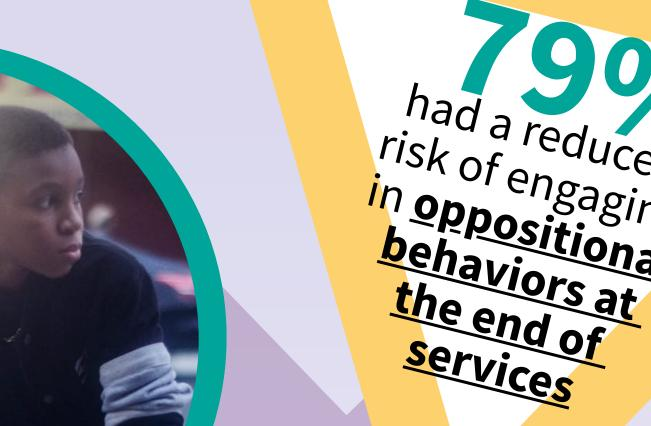
In FY 23-24, SSYAF parented with Sacramento County on the launch of the SMART (Self-Assessment Modification for Anti-Racism) Initiative. The tool, developed by the American Association of Community Psychiatry (AACP), is the first of its kind created to support behavioral health organization assess the extent to which their current policies and practices support racial equity both internally and in the provision of services. SSYAF along with several other Sacramento County community behavioral health providers used the tool to support racial equity within the county.

- 10 diverse stakeholders from across the agency brought together to complete the assessment
- 6 Domains Assessed
  - Co-Production/Community Engagement
  - Workplace Culture
  - Hiring, Recruitment, Retention & Promotion
  - Community Advocacy
  - Outcomes/Program Evaluation
  - Clinical Care
- 2 New agency policies developed to support Workplace Culture and Hiring, Recruitment, Retention & Promotion

# OUR WORK:

### **OVERALL WELL-BEING**

- Stanford Sierra Youth & Families uses the CANS (Child Adolescence Needs & Strengths) Assessment as a tool to gauge the overall wellbeing of youth participating in a variety of our programs.
- Through these assessments, we can see how a child has improved or maintained positive behaviors and functioning upon completion of services. The graphic below highlights areas where our youth stood out in their wellbeing at discharge.



risk of engaging In oppositional behaviors at

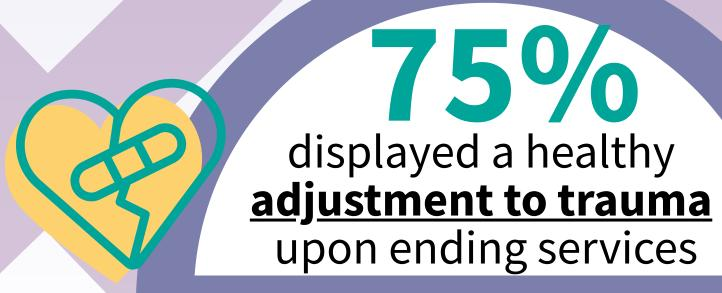
75%

improved and maintained behaviors related to their <u>ability to</u> <u>make decisions.</u>

85%

improved or maintained their school attendance

improved or maintained positive school <u>behaviors</u>

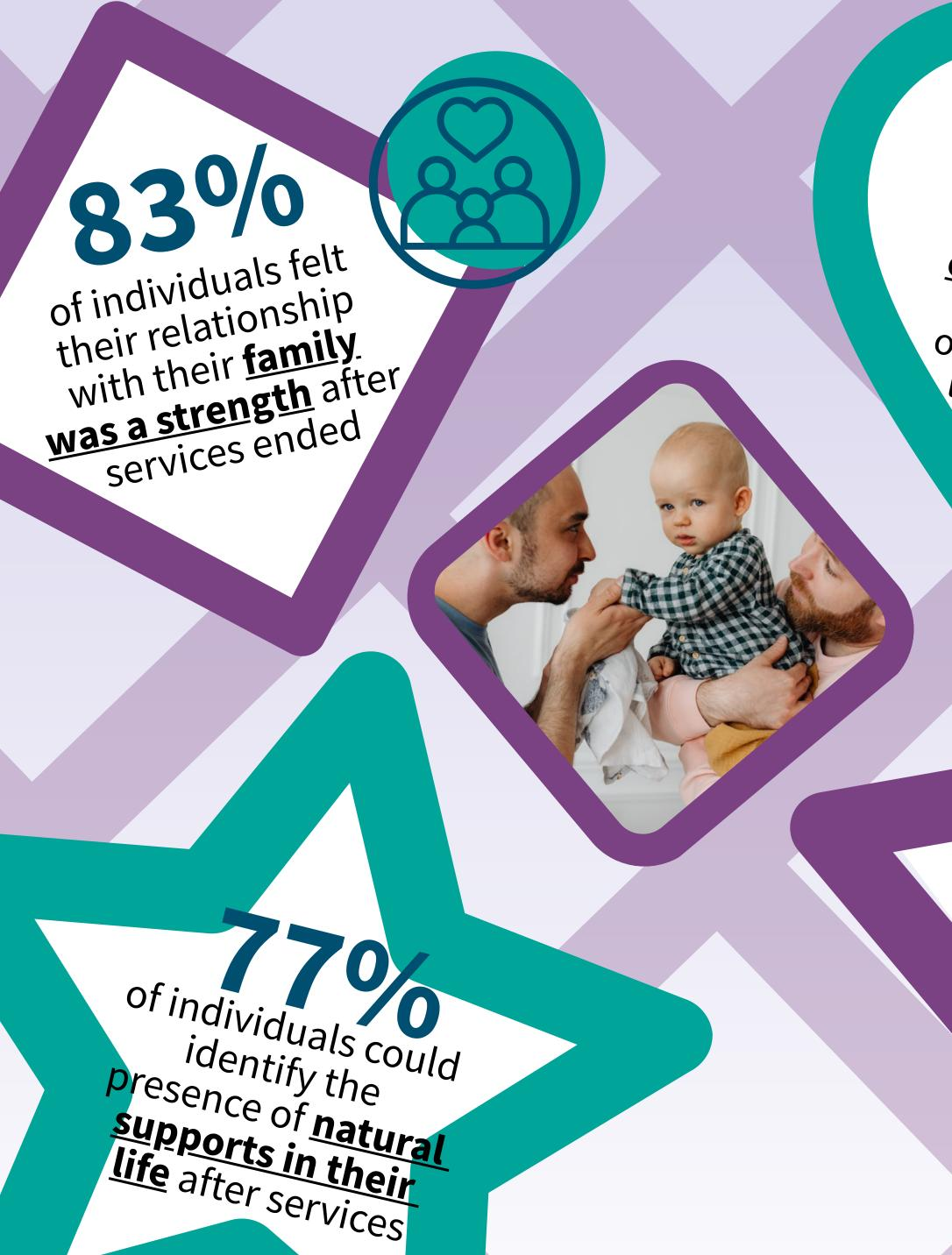






**AGENCY EVALUATION REPORT 2023-2024** 

ssyaf.org



220

connections were made to family members or other adults in a youth's life in our Destination Family Program

youth were placed with placed with stable, loving families



Family Connections looks at stable placements and the presence of supports through our Permanency programs (Pathways to Permanency and Destination Family), as well as CANS-50 data in order to see how many individuals served consider their family to be a strength at the conclusion of mental health services.



### **FAMILY & YOUTH EMPOWERMENT**

Family & Youth Empowerment programs and stats focus on individuals who have been empowered by parent partners to ensure they have voice and choice in services or through out mentoring program, serving youth impacted by foster care by connecting them with consistent, caring adults. CANS-50 assessments also identify those who indicated a presence of resiliency and empowerment by the end of services.



63 individuals participated in our annual **Wonder** <u>camp</u>

matches with mentors in Wonder program

▲ individuals served through Empowerment
Training Center

81%


exemplified **resiliency** as a strength upon exiting their program

of individuals discharged from CSEC services were

not at-risk for <u>homelessness</u>



ssyaf.org



### **Empowerment Training Center**

The SSYAF Empowerment Training Center (ETC) is a workforce development program that is uniquely designed to strengthen skills and development of employees locally, statewide, and nationally.

- 26 community trainings provided to service providers and community partners
- Over **500 participants** reached



#### Feedback

- Very thorough and detailed information in the training and training materials.
- A wealth of information preparing one to navigate a complex situation. Panelist were very informative. Appreciated the lived experience view.
- The content was very relevant and helpful! I loved the opportunity to hear from others, and it was very validating as every situation brought up was something that I am currently or have dealt with.
- 66 Interactive and informative. 99

Participants scored the overall training:


4.8

out of a possible 5 points

On average, participants reported their knowledge level of the topic increased:

4.4

out of a possible 5 points







### AGENCY IMPACT EXPANSION

### Juvenile Justice Prevention Services - Wraparound

**Program Goal:** A prevention and intervention program that provides flexible, individualized, dynamic wellness services to youth with juvenile justice involvement. The program focuses on community protection, reducing recidivism, client accountability, and improving youth and family functioning.

**Total Clients Served: 9** 



### Juvenile Justice Prevention Services - FFT

**Program Goal:** A prevention and intervention program that provides flexible, individualized, dynamic wellness services to youth with juvenile justice involvement. The program focuses on community protection, reducing recidivism, client accountability, and improving youth and family functioning.

**Total Clients Served: 11** 



ssyaf.org




### AGENCY IMPACT EXPANSION




### Parent Partner Services - Solano

**Program Goal:** To engage youth and caregivers more fully in their case planning and services process, and to help them understand their rights and responsibilities. Family finding and appropriate linkage to resources are also provided to youth and caregivers.

**Total Clients Served: 8** 



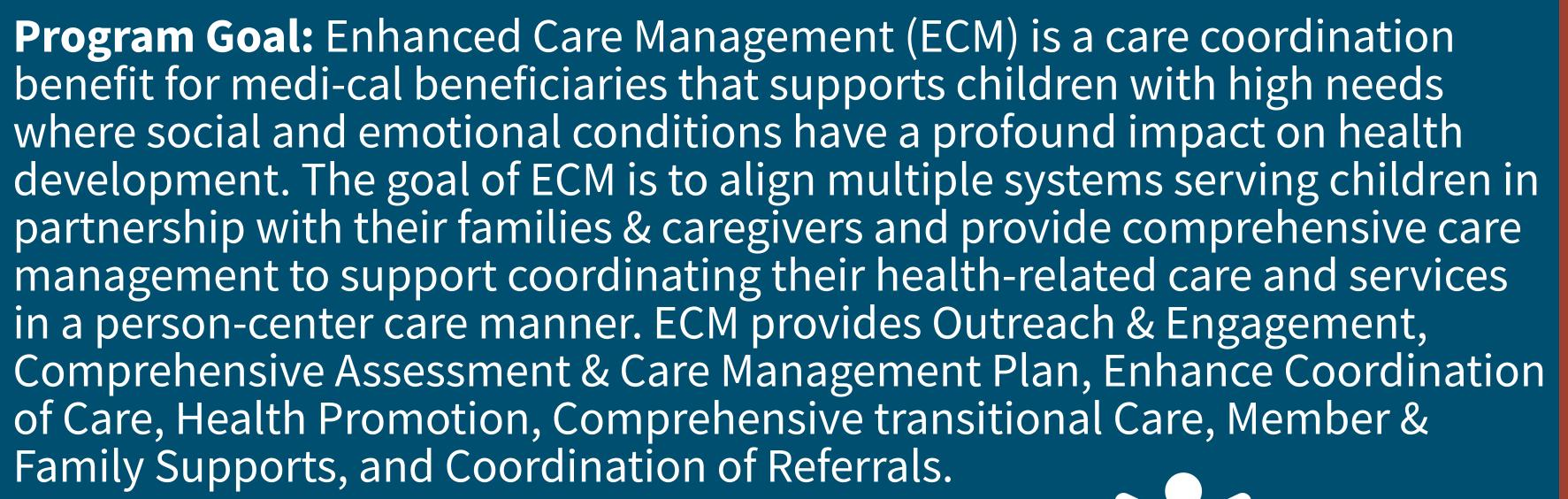






### AGENCY IMPACT EXPANSION

### Enhanced Care Management



**Total Clients Served: 9** 






**Community Support** 


#### Mission Moments: Flexible Integrated Treatment

A youth was referred to FIT Sacramento program in the wake of her parents' separation. Her mother reported that the youth's mood swings and irritable behavior had escalated into depressive episodes and vague threats of suicide as both parents moved forward with new romantic partners, caught in the midst of new and complicated family dynamics, exacerbated by the stressors brought on by the pandemic. The youth outwardly expressed her frustration through outbursts and arguments, while also internalizing her emotions to the point where it disrupted her sleep patterns. It was impacting her relationships with her parents and siblings, no longer feeling as close with her father after the separation and the escalation in her attention-seeking behaviors caused concern for her mother




A CANS 50 assessment was conducted to identify the youth's specific areas of need for intervention support as Anger Control, Impulsivity, Depression, Oppositional, Family Functioning, Living Situation, Sleep, and Emotional and/or Physical Dysregulation. These were the targeted areas of focus for services, each of them interfering with her overall functioning and symptoms.

The youth engaged in either weekly or biweekly therapy sessions while she learned to identify and express her thoughts, feelings, and emotions. She developed various coping strategies such as expressing herself through art or listening to music, going out into nature with friends, and feeling comfortable to vent to her caregivers. Through services in the FIT program, the youth learned healthy communication techniques and how to advocate for her needs to her family.



Stanford Sierra Youth & Families With her new self-regulation techniques, the youth was on track to graduate from high school and received several college admissions. For over a year, the youth has not had any reports of experiencing any thoughts of suicidal ideation, continuing to work on building positive relationships with her parents and navigating complicated family dynamics. Youth felt ready to continue effectively managing her minimal anxiety on her own as she transitions into the next stage of her life. After a little over two years receiving support in the FIT Program, the youth successfully met all her treatment goals and another CANS 50 assessment was conducted as she exited the FIT program with no items rated as an area of need for further intervention and support.



**Mission Moments: RYSE Above** 

A youth's caregiver submitted a referral to our RYSE Above program out of concern for the youth's inability to cut down on their cannabis use on his own. The frequency of substance use had heavily impacted the youth's functioning in both the home and at school, resulting in explosive outbursts, leaving school, stealing from relatives, and other disruptive behaviors. The American Society of Addiction Medicine (ASAM) treatment criteria was utilized to determine the youth's level of need, indicating Outpatient level support evidenced by using larger amounts than intended, failure to cut down/stop, regular use, cravings, failure to fulfill roles, interpersonal problems, physical danger, psychological problems, withdrawn and tolerance. The CANS 50 assessment identified several areas for targeted services., among those were Difficulty Following Directions, Difficulty Paying Attention and Sitting Still, and Impulse Control. The youth has also been previously diagnosed with Attention Deficit Hyperactivity Disorder (ADHD) and Oppositional Defiance Disorder (ODD), which was incorporated into his comprehensive treatment plan by the team.

The RYSE Above clinician assigned to the case implemented exercises that focused on mindfulness, deep breathing, and asserting boundaries were effective in helping the youth better manage his outbursts, and time management and organization skills increased his motivation. When he expressed an interest in attending community college so that he could become an Alcohol and Other Drug counselor, community resources were offered to help him work towards that goal and promote the youth's future thinking.

The youth's Alcohol and Other Drug (AOD) counselor utilized interventions to foster the youth making thoughtful decisions about his cannabis use and identify the triggers that resulted in him using it in order to develop alternative coping skills. After a little over a year of receiving services, the youth had successfully completed all AOD requirements as part of his case with Sacramento County Juvenile Probation. He graduated high school and started taking his medication consistently and advocating for his own mental health and needs.





#### Mission Moments: Parent Partner Services (PPS)

When a child was removed from their mother's care due to negligence, their father came forward to El Dorado County Department of Child Welfare Services and sought reunification services with their child. The Father didn't have physical rights to his child, so Child Protective Services (CPS) opened a case for him so he could initiate the reunification process with the child.


PPS utilized the Transitional Readiness Scale (TRS) to identify what the father's needs were when first being referred to our program by Child Welfare Services. His low scoring areas indicating need for intervention support were in Navigating Community Resources and Managing Crisis. Initially the father had issues making it to meetings and appointments due to car maintenance challenges, but the Parent Partner supported the father by linking him to community resources in order to repair his car. With his car able to be repaired, the father became more mobile, attending all appointments as needed and demonstrating to Child Welfare Services his ability to meet the needs of his child. The Parent Partner also helped the father establish healthy boundaries in his relationships, especially in learning skills to engage in co-parenting with the child's mother.





The father and mother successfully reunified with their child, putting the skills they learned through working with a Parent Partner into practice going forward independently.





#### **Mission Moments: Pathways to Permanency**

A referral came through Placer County for a youth who had been initially removed from the care of her parents due to reports of domestic violence. Her biological family struggled with establishing healthy and appropriate boundaries, and as a result the youth had developed defiant and aggressive behaviors. A non-relative placement was requested while the birth mother separated from the birth father for their safety. The youth experienced a change in placement, however, and was moved into a Pathways to Permanency resource family home.

Placer County completed an Ages and Stages Evaluation for the youth and determined that she was behind in speech and language. Throughout the duration of her placement with our agency, the youth was enrolled in Sprouts Trauma Informed Preschool. It provided an environment of structure and stability for the youth while working to address her emotional, functional, and family needs. The resource parent was a single-parent household, but she had assistance from her parents and a friend from church in securing additional childcare and other supports. The resource parent was also supported by the foster family agency social worker and Court Appointed Special Advocate (CASA) worker throughout the process, actively encouraging reunification efforts and maintained a positive relationship with the birth family throughout placement.

The youth successfully reunified with her birth mother on within one year of when she was temporarily removed from her birth mother's care. The resource parent maintains contact with the birth mother and youth, continuing to care for the youth in her home one to two nights a week as a newly developed natural support and as a way to provide on-going support for her and her mother.

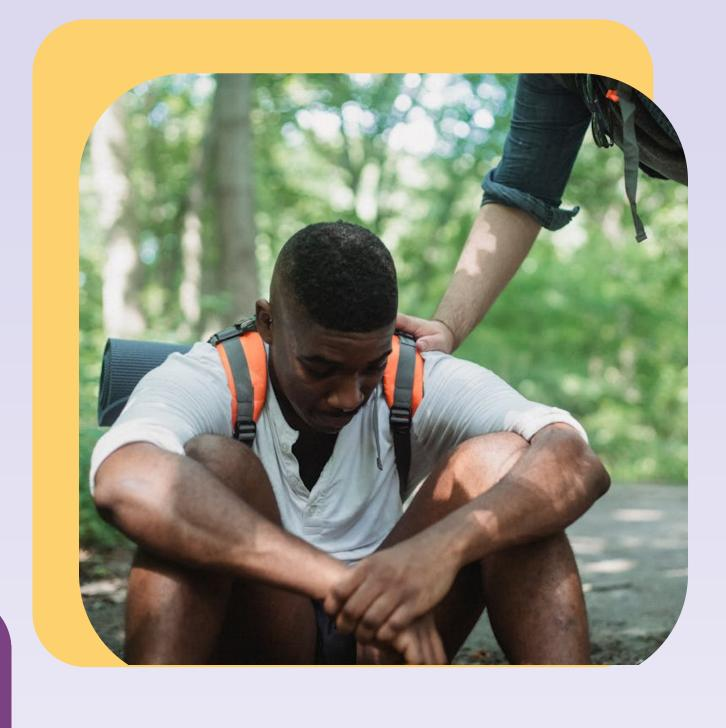




#### Mission Moments: Juvenile Justice Intervention Services (JJIS)

Our JJIS program received a referral for a youth from Sacramento County Juvenile Probation. Upon entering the program, he appeared closed off, having built up a lot of walls to contain his emotions, oftentimes swallowing his anger and pain to the point of feeling trapped by them and on the verge of explosive outbursts when faced with triggering situations. Through observation and the use of the CANS 50 assessment tool, JJIS staff identified this behavior as well as Decision Making and Financial Resources as areas to focus on during services.

In the process of working on his goals, the youth and staff also took a deep dive into his culture and heritage as a Tongan American. His culture was a great source of pride and inspiration for him. Together with JJIS staff, he took a deep dive into the four core values of Tongan culture, and especially what it meant for Tongan immigrants as they assimilated and raised their families in the United States. Learning about the values of Tongan men helped the youth establish his role in his own family, as well as better understand mental health in their culture as a whole.





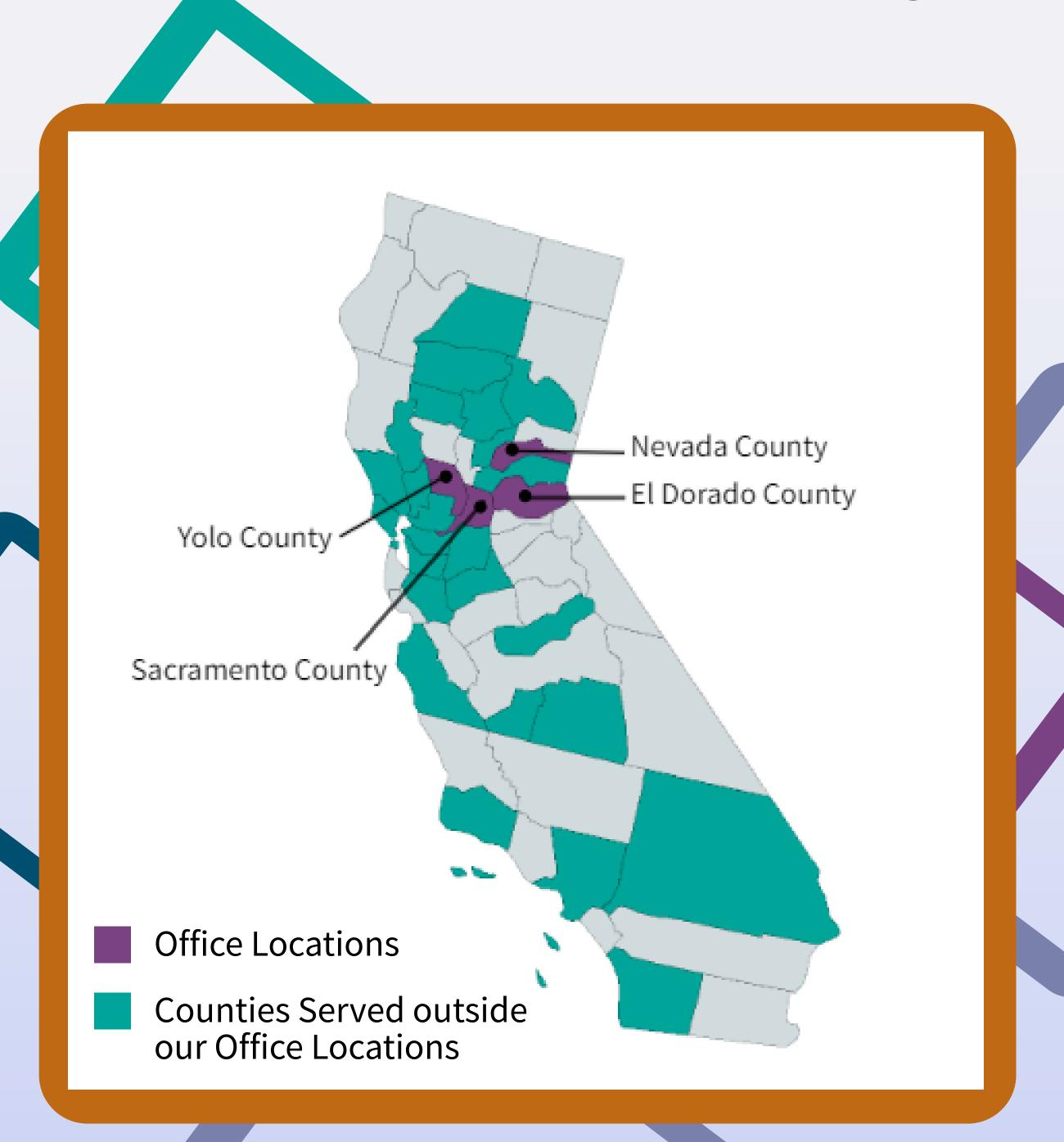
Over time, youth began to open up more with probation staff, expressing when he felt frustrated or needed support after difficult court proceedings. After spending his whole life being told not to talk about his feelings with anyone and to bottle everything up, he took a chance to be vulnerable and requested his probation officer call his JJIS worker when he was struggling and wanted someone he trusted to process what he was feeling with. He began to request more sessions per week, seeking healthier ways to manage his anger and increase positive social behaviors. He was excited to put these skills into practice with his peers in custody, as well as looking forward to engaging in the community and the employment opportunity waiting for him once he's released from custody. The discharge CANS assessment indicated that there were no areas of need for intervention support as he prepared to leave the program after a little over two years of services, overall feeling confident that he can make more positive decisions in life going forward and confide in the people in his life who he trusts.



## Who We Serve

A demographic breakdown of individuals we served across all programs.





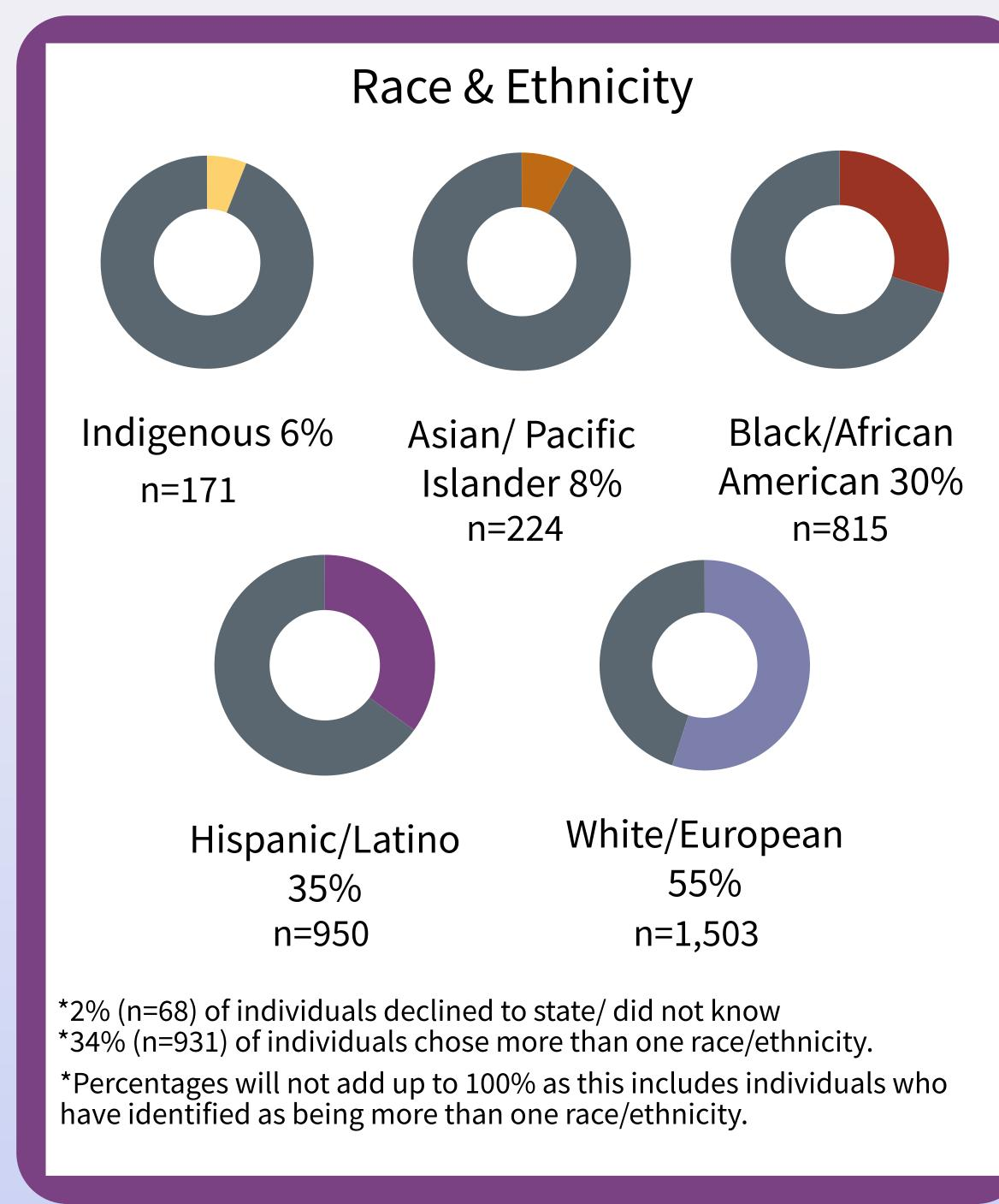
In addition to our program location counties, we served individuals referred from these additional counties:

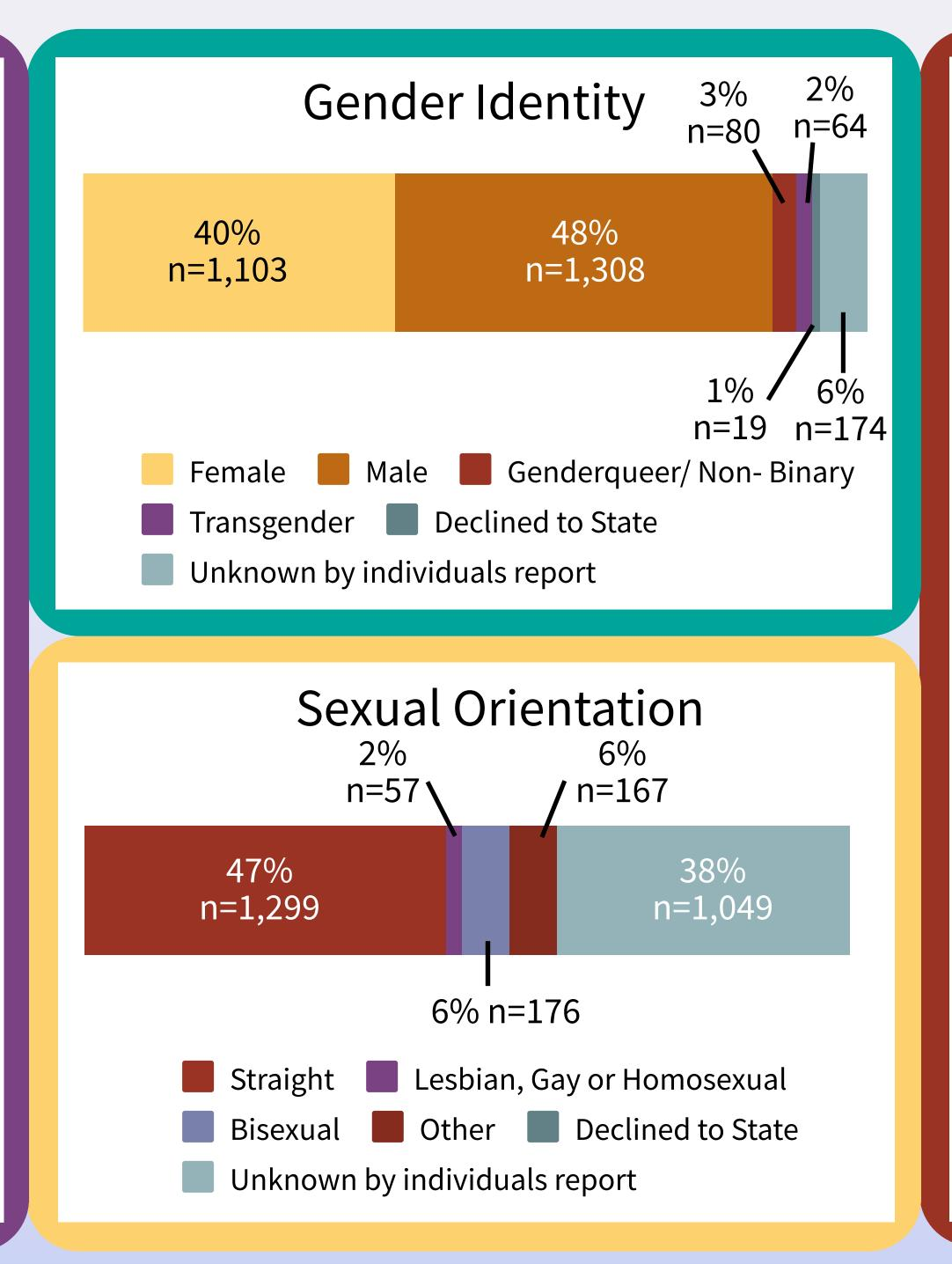
- Alameda
- Butte
- Contra Costa
- Glenn
- Kings
- Lake
- Los Angeles
- Madera
- Marin
- Monterey

- Napa
- Placer
- Plumas
- San Bernardino
- San Diego
- San Francisco
- San Joaquin
- Santa Barbara
- Santa Clara
- Shasta

- Solano
- Sonoma
- Stanislaus
- Tehama
- Tulare
- Yuba









Age of Individuals

21%

n=575

53%

n=1,446

22%

n=617

4%

n=110

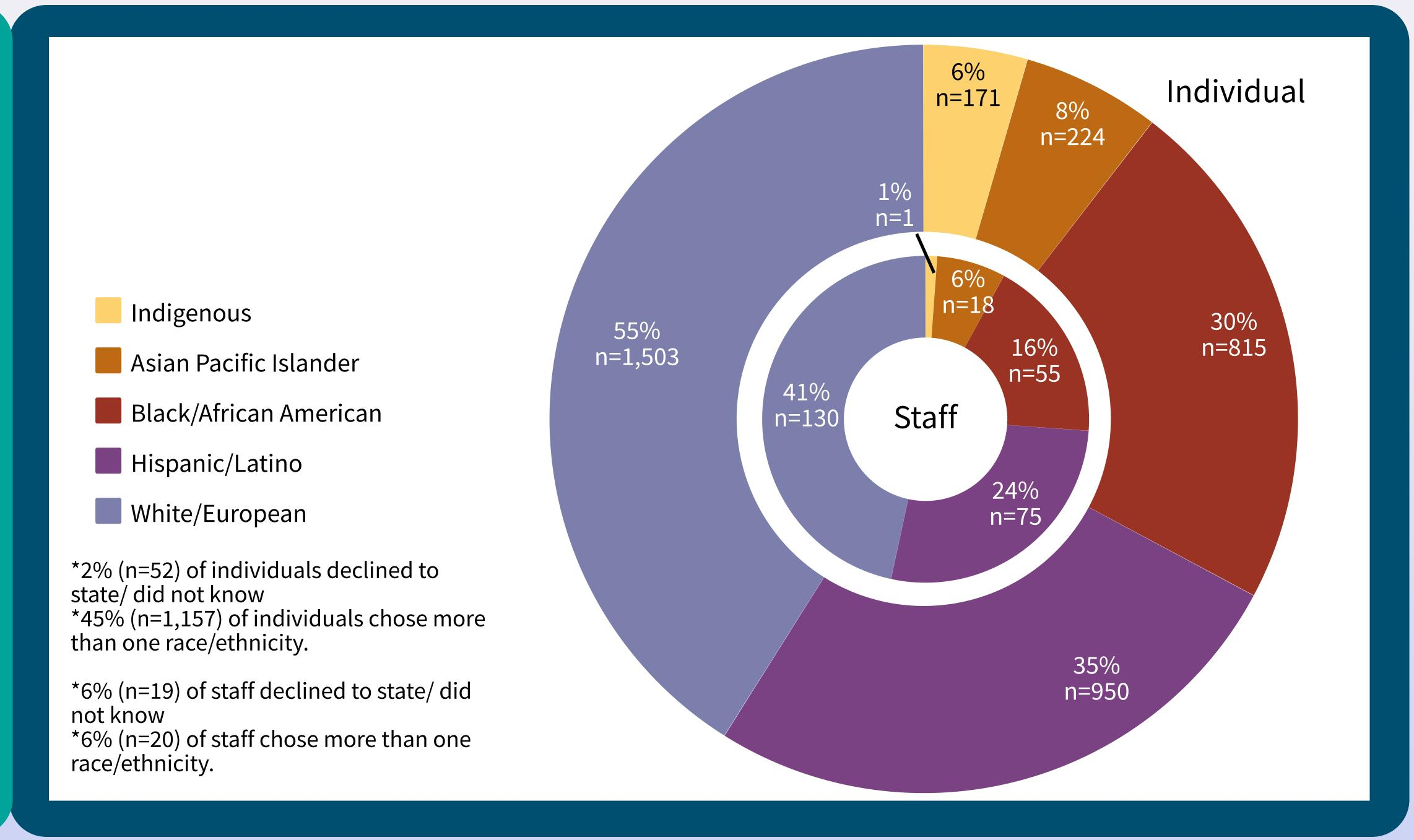
0-5 years 6-11 years

12-17 vears18+ vears

Staff to Individual Comparison: Race/Ethnicity

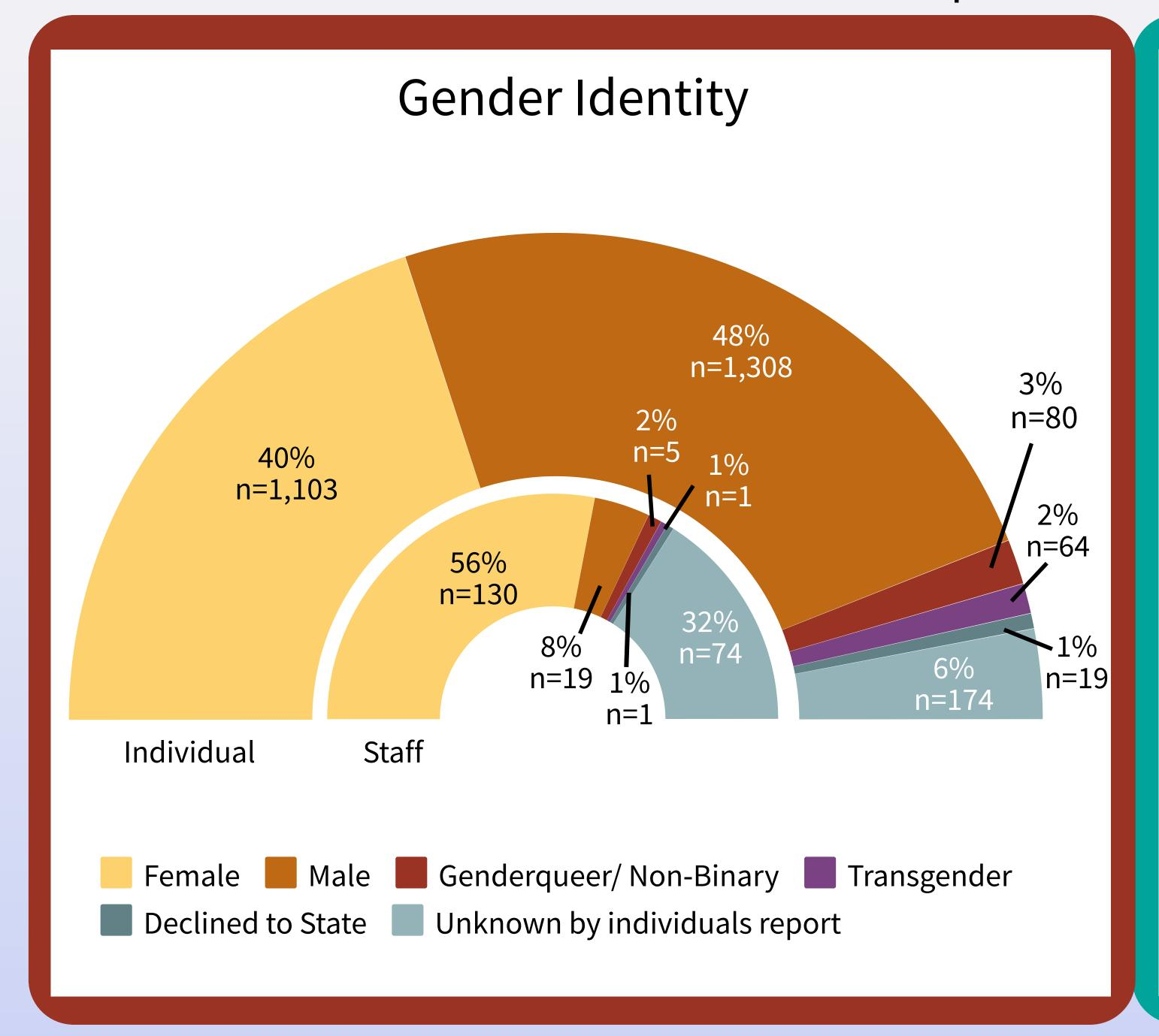
### Equity

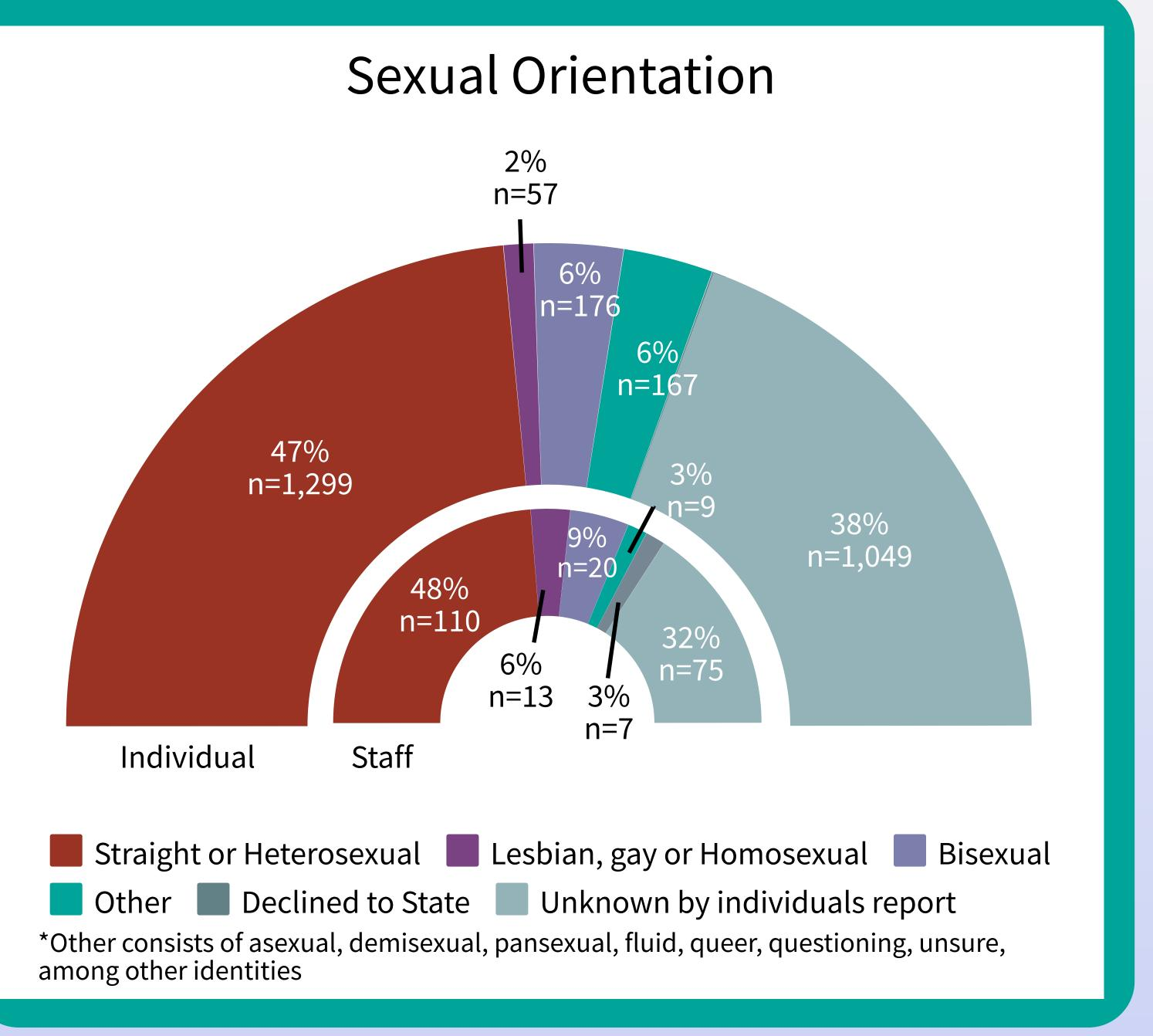
We strive to be fair and impartial by providing access and opportunities to be as healthy as possible. We work to eliminate disparities that adversely affect marginalized groups by reducing barriers and increasing access to behavioral/mental and social services.





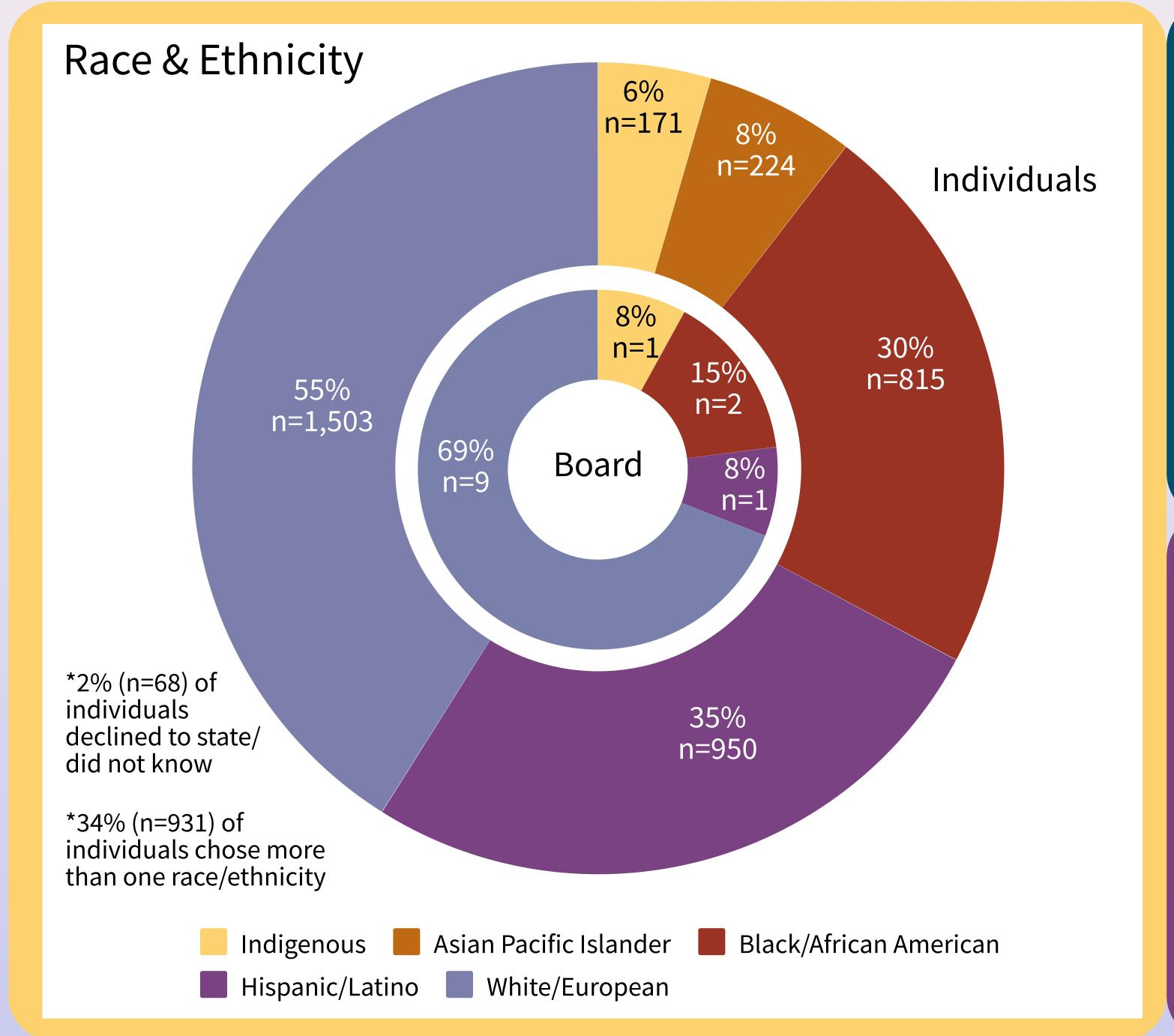
Staff to Individual Comparison: Gender Identity & Sexual Orientation

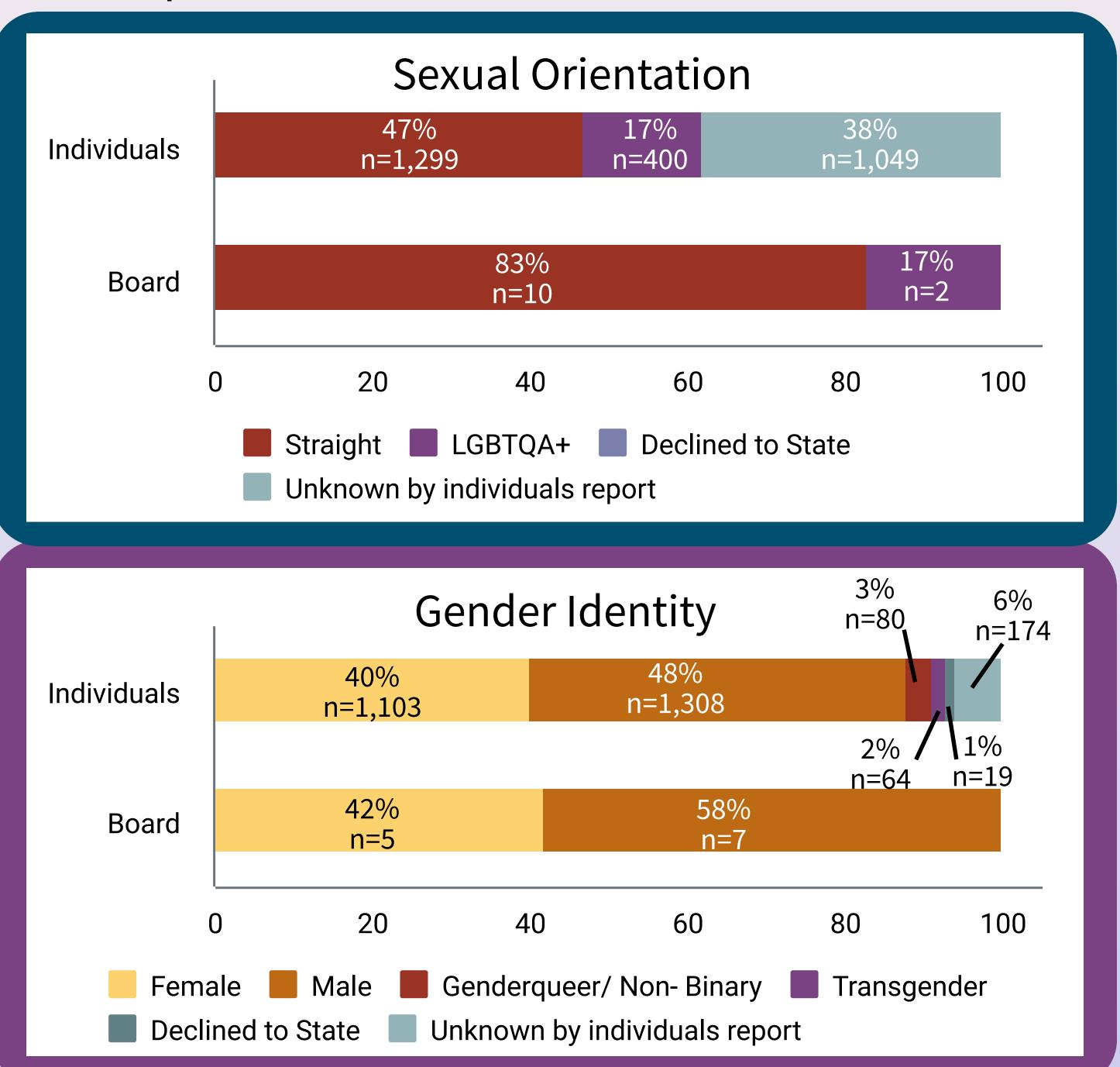






### Board to Individual Comparison



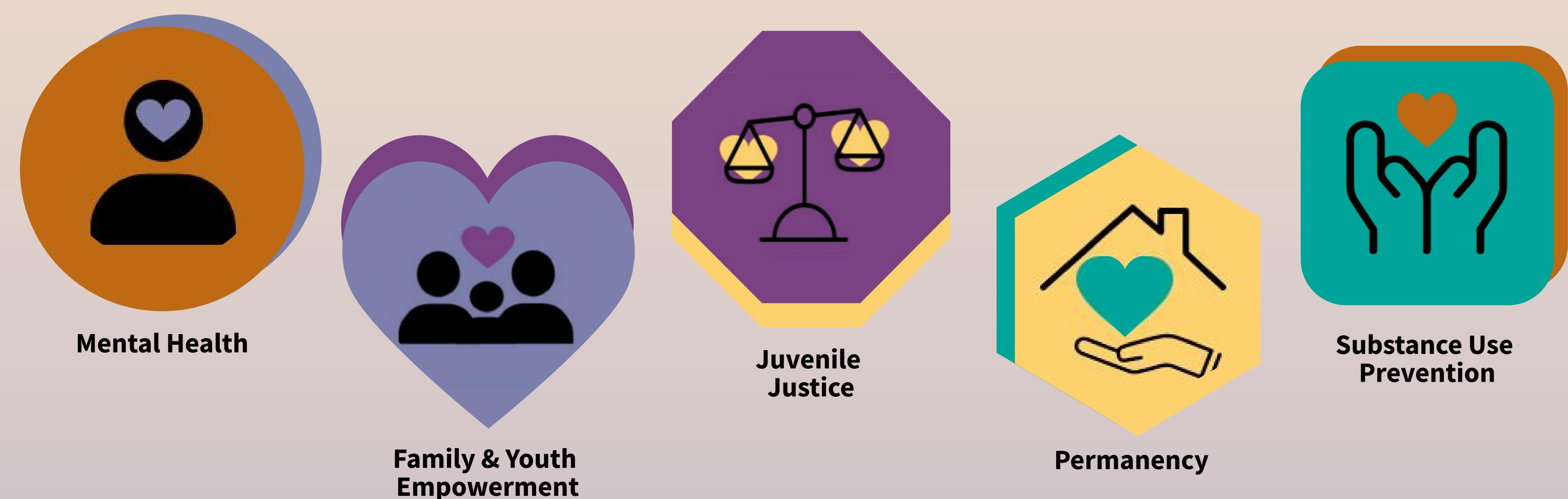




## PROGRAM REPORT CARDS


This section looks at each program with measurable outcomes for FY 2023-2024 and highlights noteworthy achievements for the youth served in these programs. The programs are categorized by type, indicated by the icon on the page.

Overall Needs and Strengths are determined at the beginning of the assessment process. Throughout treatment, we are looking to decrease needs and improve or maintain strengths.






### Program Report Card: Community Based Family Services - El Dorado (EDCBFS)



**Mental Health** 

### Program Statement

A community-based outpatient specialty mental health program serving El Dorado County Medi-Cal eligible youth and families in their homes or in a community based-setting.




124

Individuals Served NEW INDIVIDUALS

**75** 


DISCHARGES

**55** 



85%

of individuals made progress towards their treatment goals **CANS Scores** 



85%

of individuals decreased Overall Needs in Mental Health, Social, and Risk Behaviors 89%

of individuals increased or maintained Overall Strengths and Resiliency

80%

of individuals

showed

improvement or

maintained a low

level of need in

school

achievements

Highlights

85%


of individuals showed improvement maintained a low level of need in anger control 80%

of individuals showed improvement or maintained a presence of strengths in interpersonal skills



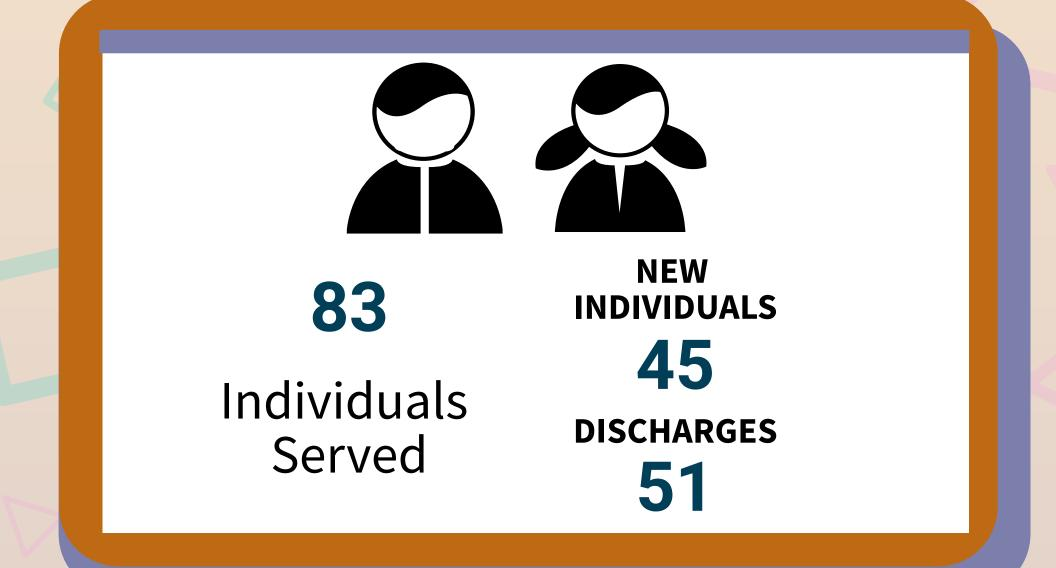
### Program Report Card:


# Community Based Family Services - Napa (NCBFS) Therapeutic Behavioral Services - Napa



### Program Statement

A community-based outpatient mental health program serving Medi-Cal youth in the Napa County School district. The program is co-located at the school site, and services can be delivered at the school, or within the community with the youth and family.





7 Individuals Served NEW INDIVIDUALS

7
DISCHARGES
5



**Mental Health** 


### Program Statement

A supplemental mental health service that is available to assist Medi-Cal eligible youth who are experiencing stressful transitions or life crises. The program offers one-to-one therapeutic contact between a mental health provider and youth for a short period of time.



### Program Report Card:


### Community Based Family Services - Yolo (YCBFS)



#### Program Statement

A community-based outpatient mental health program serving Yolo Medi-Cal eligible youth and families. YCBFS has the capacity to serve youth and their families when their clinical needs are subject to an increase or decrease in service intensity.





93%

of individuals made progress towards their treatment goals CANS Scores



83%

of individuals decreased Overall Needs in Mental Health, Social, and Risk Behaviors 98%

of individuals increased or maintained Overall Strengths and Resiliency

Highlights

90%

of individuals showed improvement or maintained a low level of need in depression

80%

of individuals showed improvement or maintained a low level of need in <u>sleep</u> 88%

of individuals showed improvement or maintained a low level of need in social functioning



### Program Report Card: Commercial Sexual Exploitation of Children (CSEC)




Family & Youth Empowerment

### Program Statement

The program blends wraparound planning, mentoring, and positive youth development, as well as integrates a trauma-informed, gender-responsive approach in supporting youth who have been sexually trafficked. Youth Advocates work with CSEC, incorporating the evidenced model Seeking Safety to address the youth's individual needs, while also building upon their strengths, skills, and positive connections to the community.






**32** 

Individuals Served NEW INDIVIDUALS

**27** 


DISCHARGES



**75%** 

of individuals made progress towards their treatment goals

**CANS Scores** 



100%

of individuals decreased Overall Needs in Mental Health, Social, and Risk Behaviors 100%

of individuals increased or maintained Overall Strengths and Resiliency

Highlights

100%

of individuals showed improvement with <u>school</u> behavior 100%

of individuals showed improvement in

oppositional behavior

100%

of individuals showed improvement with <u>resiliency</u>



### Program Report Card:


### **Destination Family**



Permanency

**Program Statement** 

A program that finds and supports a family for youth who are living in long-term foster care. The team wraps support around youth to prepare them for a family. The program provides family finding, focused recruitment, and ongoing family supports.



48

Individuals Served








of all identified supports\* were found through the efforts of the Destination Family Team

\*Supports can be extended family members, adult siblings, or other adults in a child's life



### Program Report Card:

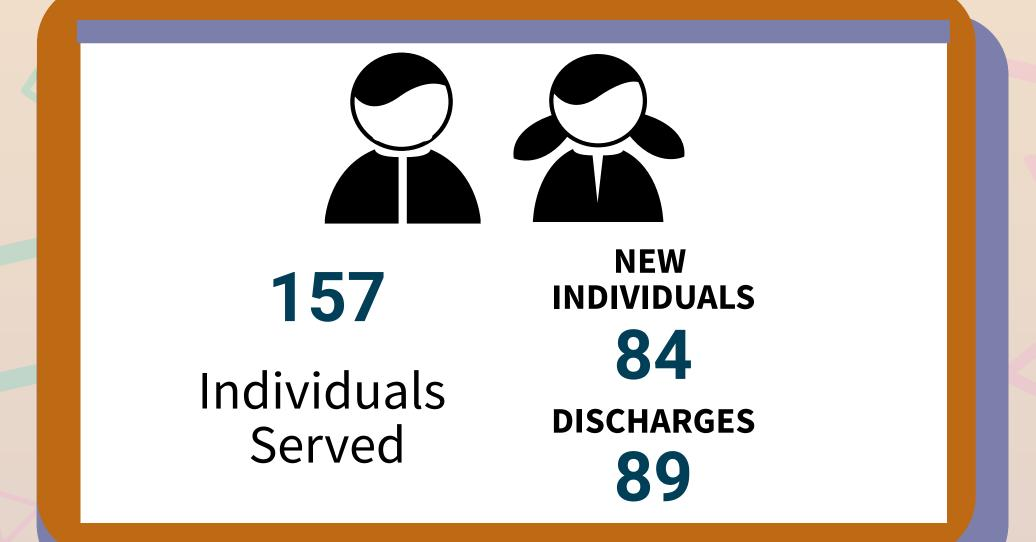
### **Family Preservation**




**Mental Health** 

### Program Statement

A community-based, outpatient mental health program, that provides mental health services to eligible youth and a wide array of techniques that utilize family and individual strengths to build support. The program aims to build upon the youth's strengths and successes, increase resiliency, reinforce family connections and improve overall mental and behavioral health.





92%

of individuals made progress towards their treatment goals CANS Scores



79%

of individuals decreased Overall Needs in Mental Health, Social, and Risk Behaviors 88%

of individuals increased or maintained Overall Strengths and Resiliency

Highlights

90%

of individuals showed improvement or maintained a low level of need in depression

88%


of individuals showed improvement or maintained a low level of need with their anxiety

82%

of individuals showed improvement or maintained a low level of need in oppositional behaviors




### Program Report Card: Flexible Integrated Treatment (FIT) - Citrus Heights



### Program Statement

A community-based outpatient mental health program serving Medi-Cal eligible youth and families. The FIT program provides family-driven, culturally competent, strength-based, trauma-inforced mental health services and supports to youth and families.




**530** 

Individuals Served NEW INDIVIDUALS


255 DISCHARGES

**252** 



88%

of individuals made progress towards their treatment goals **CANS Scores** 



87%

of individuals decreased Overall Needs in Mental Health, Social, and Risk Behaviors 95%

of individuals increased or maintained Overall Strengths and Resiliency

Highlights

80%

of individuals showed improvement or maintained a low level of need in oppositional

**behaviors** 

**78**%

of individuals showed improvement or maintained a low level of need with adjustment to

<u>adjustment to</u> <u>trauma</u> **78**%

of individuals showed improvement or maintained a presence of strength in <u>resiliency</u>




### Program Report Card: Flexible Integrated Treatment (FIT) - Sacramento



### Program Statement

A community-based outpatient mental health program serving Medi-Cal eligible youth and families. The FIT program provides family-driven, culturally competent, strength-based, trauma-inforced mental health services and supports to youth and families.





87%

of individuals made progress towards their treatment goals 87%
of individuals decreased Overall Needs in Mental Health, Social, and Risk Behaviors

CANS Scores

96%
of individuals increased or maintained Overall Strengths and Resiliency

84%
of individuals
showed
improvement or
maintained a low
level of need in
school
achievements

77%
of individuals showed improvement or maintained a low level of need in depression

Highlights

81%
of individuals showed improvement or maintained a presence of strength in interpersonal skills



## Juvenile Justice Intervention Services (JJIS)

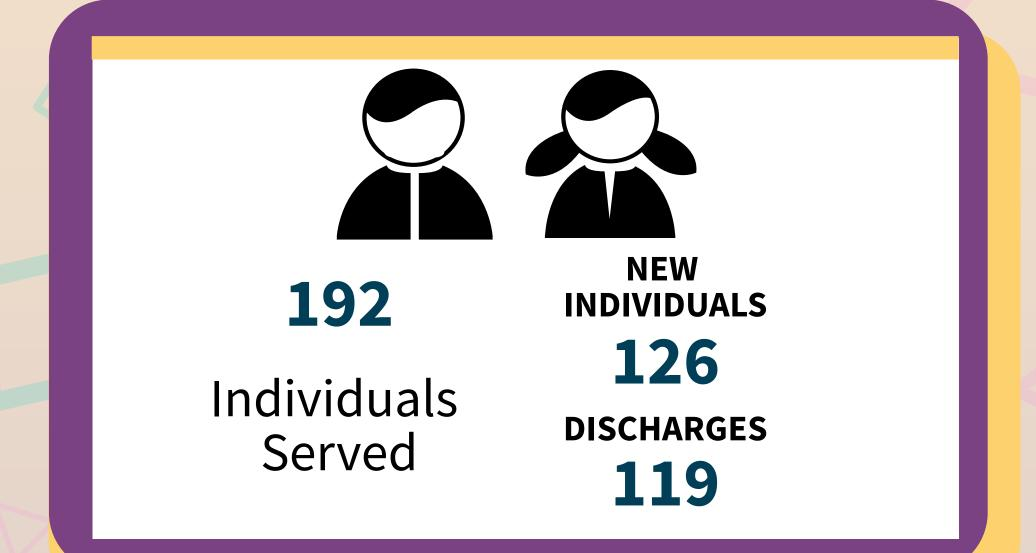



Juvenile

**Justice** 

#### Program Statement

A prevention and intervention program that supports the Restorative Justice Model, which is focused on community protection, victim restoration, and offender accountability. Referrals are received from the Sacramento County Probation Department.





98%

of individuals made progress towards their treatment goals **CANS Scores** 



88%

of individuals decreased Overall Needs in Mental Health, Social, and Risk Behaviors 96%

of individuals increased or maintained Overall Strengths and Resiliency 80%

of individuals showed improvement or maintained a low level of need with **impulsivity**  ghligh

of individuals

showed

improvement

or a low level

of need in

<u>delinquent</u>

behavior

Highlights

84%

of individuals showed improvement or maintained a presence of strength in their <u>natural</u> <u>supports</u>

87%



# Program Report Card: Juvenile Justice Prevention Services - Functional Family Therapy

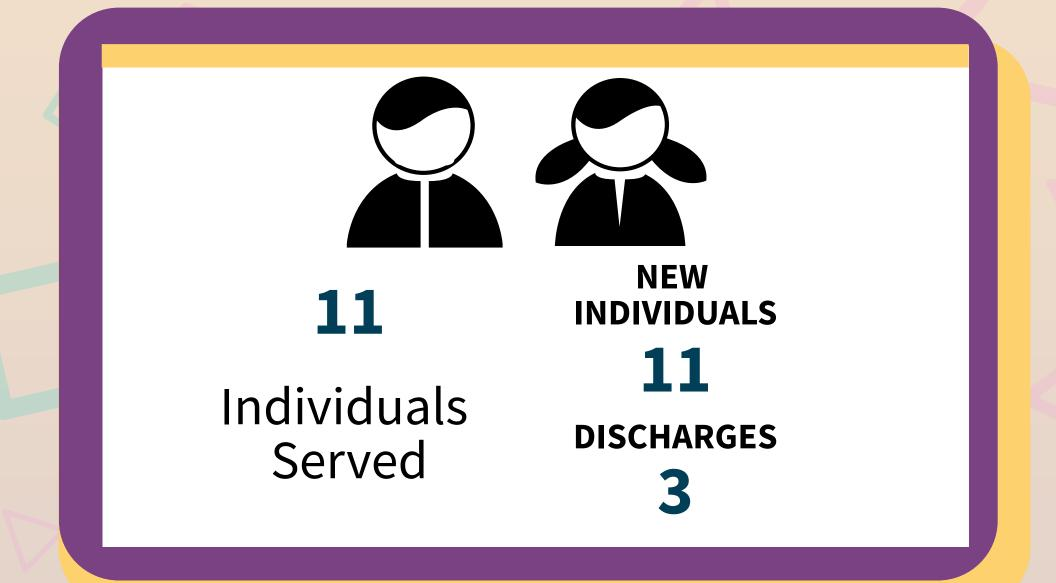


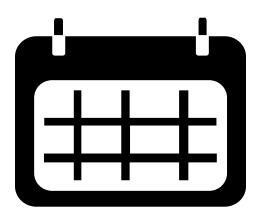
Juvenile

**Justice** 

#### Program Statement

A prevention and intervention program that supports the Restorative Justice Model, which is focused on community protection, victim restoration, and offender accountability. Referrals are received from the Sacramento County Probation Department.





Services started in

**March 2024** 



3,577

minutes of service delivery across 11 individuals

The 1 youth who discharged with treatment delivery <u>met</u> <u>all their treatment goals</u>

81%

of individuals received <u>Functional</u> <u>Family Therapy</u> as an intervention



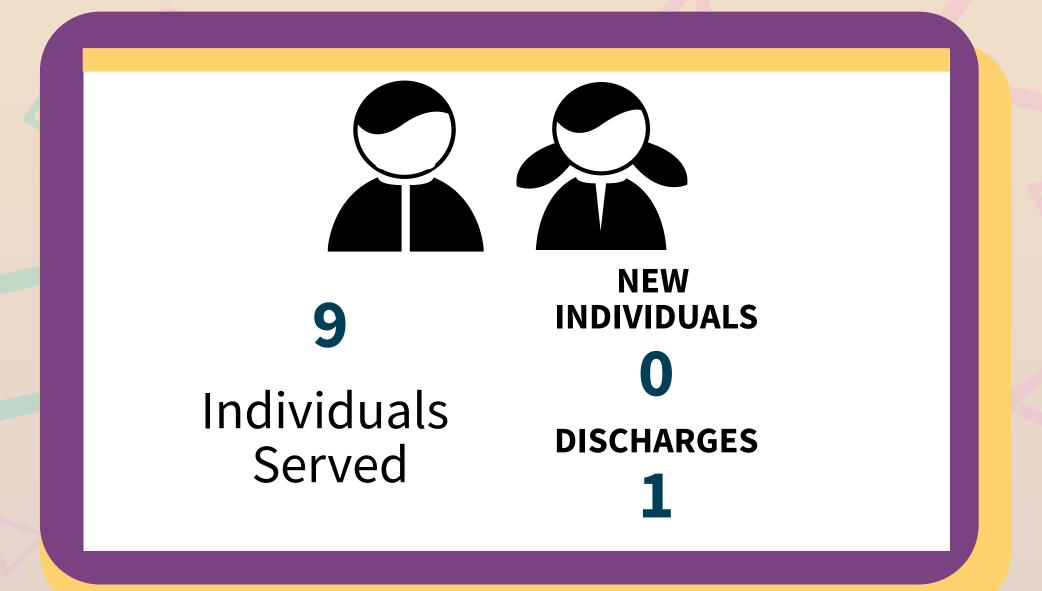
# Program Report Card: Juvenile Justice Prevention Services - Wraparound

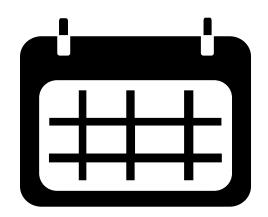


**Justice** 

### Program Statement

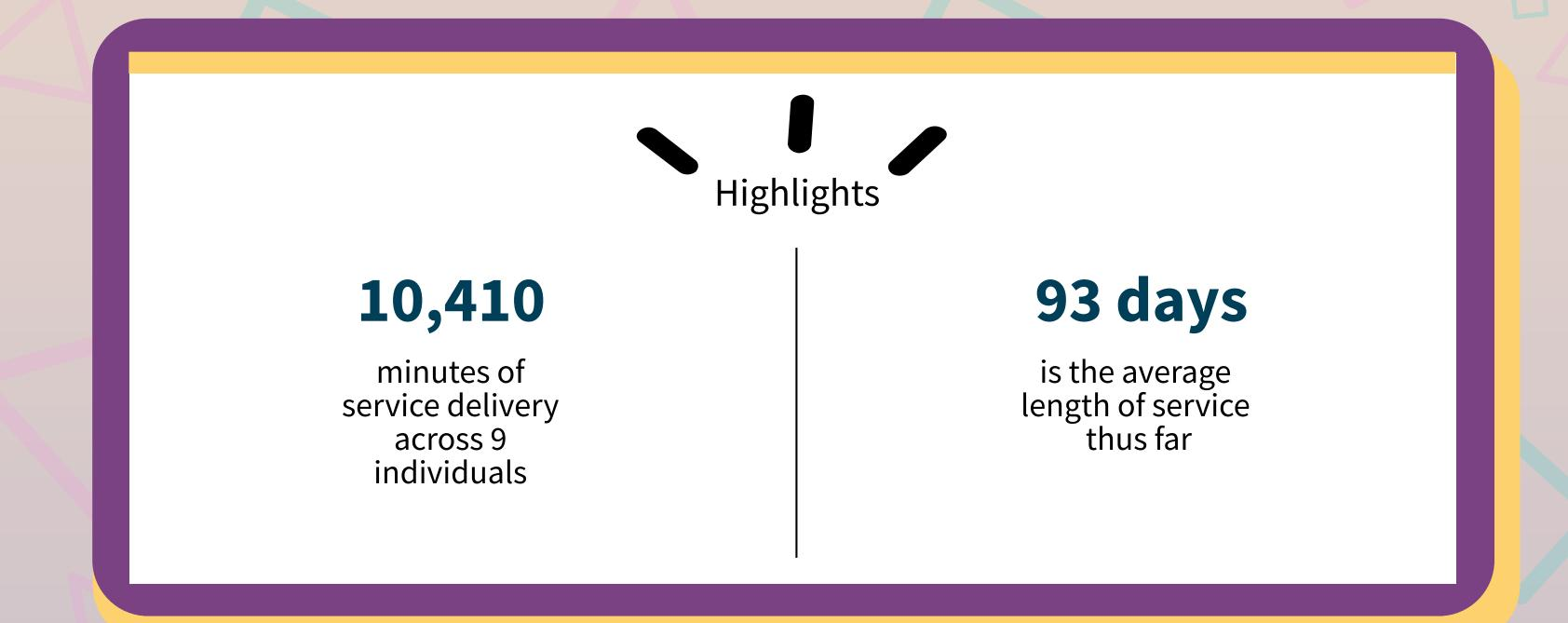
A prevention and intervention program that supports the Restorative Justice Model, which is focused on community protection, victim restoration, and offender accountability. Referrals are received from the Sacramento County Probation Department.





Services started in

**February 2024** 





# Kinship Navigation




Family & Youth Empowerment

#### Program Statement

To assist kinship caregivers with understanding, navigating, and accessing the system of out-of-home care supports and services for children. Kinship navigators provide flexible and responsive services to kinship families based on family needs. Kinship navigators initially provide caregivers with information, referrals, and advocacy services. Navigators also assist caregivers in identifying and removing barriers to service receipt; accessing benefits for which they are eligible; accessing legal services; and utilizing existing community resources and support systems (such as health, financial, legal services, support groups, training, and emergency funds).






**25** 

Individuals Served NEW INDIVIDUALS

21

DISCHARGES

21



85%

of individuals made progress towards their treatment goals



100%

of individuals served expressed overall satisfaction with services provided





HIGHLIGHTS

**75%** 

of individuals at discharge felt more equipped to handle challenges on their own

100%

of individuals at discharge felt they would have support they need in a crisis/challenging situation




## **Pathways to Permanency**



Permanency

#### Program Statement

A program uniquely focused on permanency. The program provides services to every type of family birth, kinship, foster, and adoptive - to promote secure attachment with lifelong permanency as the goal.



**110** 

49

Individuals Served

New Placements

**GUARDIANSHIPS** 

**ADOPTIONS** 18

KINSHIP/NREFM REUNIFICATIONS

**16** 

The Pathways to Permanency Team helped to place children from 16 counties throughout California

- Alameda

- Butte
  - Contra Costa
- El Dorado
- Monterey
- Nevada
- Placer
- Sacramento

- San Bernardino
- San Francisco
- San Joaquin
- Shasta
- Solano
- Tehama
- Tulare Yolo

families attended orientation

113



families were approved to be Resource Parents



### **Peer Partner Services\***





Program Statement

To engage youth and caregivers more fully in their case planning and services process, and to help them understand their rights and responsibilities. Family finding and appropriate linkage to resources are also provided to youth and caregivers.

Family & Youth Empowerment

\*Comprised of Parent Partner Services - El Dorado, Parent Partner Services - Solano, Peer Services - Napa, and Youth Advocacy Services - El Dorado






113

Individuals Served NEW INDIVIDUALS

89

DISCHARGES



70%

of individuals made progress towards their treatment goals



100%

of individuals served expressed overall satisfaction with services provided





**HIGHLIGHTS** 

98%


of individuals at discharge felt more equipped to handle challenges on their own

95%

of individuals at discharge felt they would have support they need in a crisis/challenging situation



# Prevention Wraparound - El Dorado




**Mental Health** 

#### Program Statement


A program that combines a family-centered, strengths-based, needs-driven, team-driven approach that literally "wraps" services around a family with individualized, wellness-focused, and permanency driven planning and intervention for youth and families.





88%

of individuals made progress towards their treatment goals CANS Scores



82%

of individuals decreased Overall Needs in Mental Health, Social, and Risk Behaviors 91%

of individuals increased or maintained Overall Strengths and Resiliency

. . . . .

Highlights

of individuals showed improvement or maintained a low level of need with their anxiety

82%

of individuals showed improvement or maintained a low level of need in their **conduct**  82%
of individuals
showed
improvement or
maintained a low

level of need with <u>adjustment</u> to trauma



# Program Report Card: Resilient Youth Safe & Empowered (RYSE) Above




**Substance Use** 

**Prevention** 

### Program Statement

A program that provides prevention and early intervention outpatient, intensive outpatient, and aftercare services for youth with substance use disorders and co-occurring mental health service needs.




199

Individuals Served NEW INDIVIDUALS

151

DISCHARGES

142



**70%** 

of individuals made progress towards their treatment goals



111

groups were facilitated to offer support to individuals in the RYSE Above program 469

individuals attended groups focused on various topics such as Harm Reduction, Boundaries, and Dealing with Trauma, amongst others



### **School Based Services**

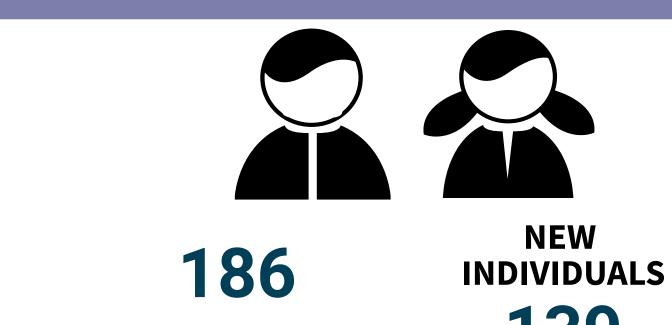


#### Program Statement

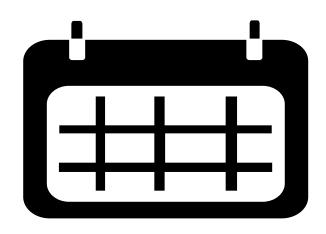
A program that provides mental and behavioral health to students that attend CA Connections Academy, an online charter school. The school services program provides treatment to students identified by the school as needing mental or behavioral health services through the individualized education plan (IEP) process.

**Mental Health** 

\*Comprised of California Connection, Sequoia Grove, and Wellness Partnership



Individuals Served 139
DISCHARGES
120



The Average Length of Service for an individual in the program was **345** Days




Highlights

88%

of individuals made progress towards their treatment goals




# Therapeutic Behavioral Services - Kaiser



#### Program Statement


A supplemental mental health service that is available to assist Medi-Cal eligible youth who are experiencing stressful transitions or life crises. The program offers one-to-one therapeutic contact between a mental health provider and youth for a short period of time.





100%

of individuals made progress towards their treatment goals CANS Scores



17%

of individuals decreased Overall Needs in Mental Health, Social, and Risk Behaviors 100%

of individuals increased or maintained Overall Strengths and Resiliency

. . . . .

Highlights

100%

of individuals showed improvement or maintained a presence of strength with their **family**  83%

of individuals showed improvement or maintained a presence of strength in their <u>natural</u> <u>supports</u>

100%

of individuals had a lower risk of **self- harm behaviors** by the end of services

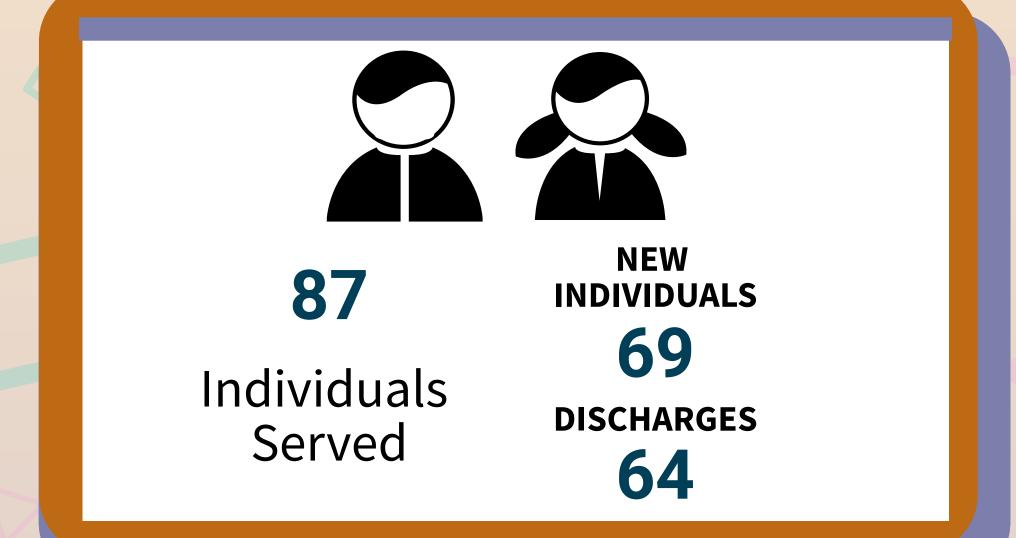



# Therapeutic Behavioral Services - Sacramento



### Program Statement


A supplemental mental health service that is available to assist Medi-Cal eligible youth who are experiencing stressful transitions or life crises. The program offers one-to-one therapeutic contact between a mental health provider and youth for a short period of time.





98%

of individuals made progress towards their treatment goals CANS Scores



82%

of individuals decreased Overall Needs in Mental Health, Social, and Risk Behaviors 95%

of individuals increased or maintained Overall Strengths and Resiliency

of individuals showed improvement or maintained a low level of need in school behavior

89%

Highlights

85%

of individuals had a lower risk of **suicidal behaviors** by the end of services

80%

of individuals showed improvement or maintained a presence of strength in <u>resiliency</u>



### Wonder



Family & Youth Empowerment


### Program Statement

A mentoring program, which pairs foster youth (Explorers) with a mentor (Guides) who is often the single reliable presence in that youth's life. The mentors are trained to listen, support and guide each youth through fun, ageappropriate experiences in music, the arts, sports, volunteer service, dining out and nature.



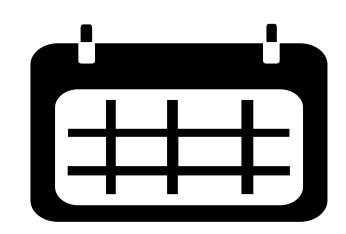
87

**Total Matches** 



3,071

Hours of Mentorship took place between Explorers and Guides



The Average Length of Mentorship was **14 months** 



88%

Mentorship experiences contributed to developing confidence

86%

Mentorship experiences contributed to developing a <u>sense</u> of belonging

73%


Mentorship experiences contributed to developing <u>future</u> oriented thinking

77%

Mentorship
experiences
contributed to
developing a <u>sense</u>
of self worth




## **Wraparound - Community**



#### Program Statement


The goal of the program is to achieve stable permanency for the youth, and a positive environment for all family members.





100%

of individuals made progress towards their treatment goals CANS Scores



100%

of individuals decreased Overall Needs in Mental Health, Social, and Risk Behaviors 100%

of individuals increased or maintained Overall Strengths and Resiliency

**AGENCY EVALUATION REPORT 2023-2024** 



Highlights

100%

of individuals showed improvement or maintained a low level of need with their anxiety

100%


of individuals showed improvement or maintained a low level of need with <u>adjustment</u> to trauma

100%

of individuals showed improvement or maintained a presence of strengths in interpersonal skills




## Wraparound - Kaiser



#### Program Statement


A program that combines a family-centered, strengths-based, needs-driven, team-driven approach that literally "wraps" services around a family with individualized, wellness-focused, and permanency driven planning and intervention for youth and families.





88%

of individuals made progress towards their treatment goals **CANS Scores** 



71%

of individuals decreased Overall Needs in Mental Health, Social, and Risk Behaviors 82%

of individuals increased or maintained Overall Strengths and Resiliency

Highlights

80%

of individuals showed improvement maintained a low level of need in anger control


85%

of individuals showed improvement or maintained a low level of need in their **conduct**  83%

of individuals showed improvement or maintained a low level of need in school behavior




## Wraparound



#### Program Statement

A program that combines a family-centered, strengths-based, needs-driven, team-driven approach that literally "wraps" services around a family with individualized, wellness-focused, and permanency driven planning and intervention for youth and families.




104

Individuals Served NEW INDIVIDUALS

64


DISCHARGES 100

**Mental Health** 



77%

of individuals made progress towards their treatment goals **CANS Scores** 



65%

of individuals decreased Overall Needs in Mental Health, Social, and Risk Behaviors 90%

of individuals increased or maintained Overall Strengths and Resiliency



Highlights

7%

of individuals showed improvement or maintained a low level of need in their **conduct**  **79%** 

of individuals showed improvement or maintained a low level of need in their educational setting

**79%** 

of individuals showed improvement in their talents and interests





Report Prepared by Evaluations Team











